



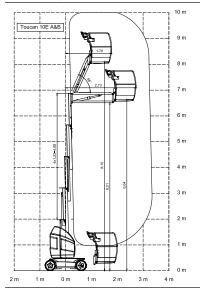
Model TOUCAN 10E-L MAST BOOM LIFTS

Performance



¹ Capacity shown is maximum two persons indoor and one person outdoor (12.5 m/s wind speed) ² Certain options or country standards may increase weight and/or dimensions.

Reach Diagram

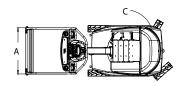


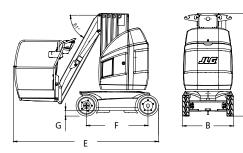
IMPORTANT

JLG is continually researching and developing products and reserves the right to make modifications without prior notice. All data in this document is indicative. Certain options or country standards will increase weight. Specifications may change to meet country standards or with the addition of optional equipment.

Due to continuous product improvements, JLG Industries reserves the right to make specification and/or equipment changes without prior notification.

Dimensions







D

JLG EMEA BV

Polaris Avenue 63 2132 JH Hoofddorp The Netherlands Tel: +31 (0)23 565 5665 Fax: +31 (0)23 557 3750 www.jlg.com

An Oshkosh Corporation Company

